120 Watts

AC-DC ITE & Medical Switching Power Supply



MQF1200 SERIES

KEY FEATURES

- Open Frame Medical Switching Power Supply
- Cooling by Free Air Convection
- 100 Watts and 120 Watt with 10CFM Forced Air
- 4000VAC Input to Output 2MOPP Insulation
- High Efficiency up to 91%
- With P.F.C. Function >0.9
- <0.3W No Load Input Power</p>
- EMI for Both Class I (with FG) and Class II (without FG) Configuration
- Suitable for BF Application with Appropriate System Consideration
- UL / IEC / EN 60601 3.1 Edition & UL / IEC / EN 60950 AM2 Safety Approvals
- 3-Year Product Warranty





ELECTRICAL SPECIFICATIONS

All specifications valid at normal input voltage, full load and +25°C after warm-up time unless otherwise stated.

Model No.		MQF120O-12S	MQF120O-24S	MQF120O-48S	
Max Output Wattage (with 10CFM FAN) (W)		120 W			
Max Output Wattage (Free air Convection) (W)		100 W			
	Voltage (Note 3)	90-264 VAC			
	Frequency (Hz)	47-63 Hz			
	Current (Full load)	< 2.0 A max. (115 VAC) / < 1.0 A max. (230 VAC)			
Input	Inrush Current (<2ms)	< 45 A max. (115 VAC) / < 90 A max. (230 VAC)			
	Leakage Current	< 0.1mA / 264 VAC (Touch Current)			
	Power Factor	PF>0.9 at Full Load			
	No Load	< 0.3W (115 / 230 VAC)			
	Voltage (V.DC.)	12V	24V	48V	
	Voltage Adj Range (V.DC.)	±4% Output Voltage			
	Voltage Accuracy	±2%			
	Current (with 10CFM FAN) (A) max	10	5	2.5	
	Current (Free air Convection) (A) max	8.333	4.167	2.083	
Output	Line Regulation	±1%			
Oulpul	Load Regulation (10-100%)	±1%			
	Minimum Load	0%			
	Maximum Capacitive Load	3000µF	1500µF	500µF	
	Ripple & Noise (max.) (Note 1)	160mV	1% Vout		
	Efficiency (at 230VAC)	90%	90%	91%	
	Hold-up Time (at 115 VAC) (Note 2)	10 ms min.			
	Over Power Protection	Auto recovery, Hiccup mode			
Protection	Over Voltage Protection	Latch off			
FIOLECTION	Overt Temperature Protection	Latch off			
	Short Circuit Protection	Auto recovery, Hiccup mode			
	Input-Output	4000VAC or 5656VDC			
Isolation	Input-FG	2000VAC or 2828VDC			
	Output-FG	1500VAC or 2121VDC			
	Operating Temperature	-30°C+70°C (with derating)			
	Storage Temperature	-30°C+85°C			
	Temperature Coefficient	±0.05%/°C			
Environment	Altitude During Operation	5000m			
Environment	Humidity	20~90% RH			
l L	Atmospheric Pressure	70 kPa to 106 kPa			
	MTBF	>250,000 h @ 25°C (MIL-HDBK-217F, Notice 1)			
	Vibration	10~500Hz, 2G 10min./1cycle, 60min. each along X, Y, Z axes.			

AC-DC ITE & Medical Switching Power Supply



MQF1200 SERIES

120 Watts

ELECTRICAL SPECIFICATIONS

All specifications valid at normal input voltage, full load and +25°C after warm-up time unless otherwise stated.

Model No.		MQF120O-12S	MQF120O-24S	MQF120O-48S	
	Dimension (L x W x H)		3.04 x 2.0 x 1.2 Inches (77.2 x 50.8 x 30.7 mm) Tolerance ±0.5 mm		
Physical	Weight		In Progress		
	Cooling Method		Free convection		
Safety	Approval		UL / IEC / EN 60601 3.1 rd Edition & UL / IEC / EN 60950 AM2		
EMC	Conducted EMI	(Note 5)	EN55032 Conducted & Radiated Class B		
	Radiated EMI	(Note 5)	EN55032 Class I class B / Class II class A (In Progress)		
	ESD		EN61000-4-2 air ± 8kV , Contact ± 4Kv (In Progress)		
	Radiated Immunity		EN61000-4-3 10V/m (In Progress)		
	Fast Transient		EN61000-4-4 ± 2kV (In Progress)		
	Surge		EN61000-4-5 ±1kV (In Progress)		
	Conducted Immunity		EN61000-4-6 10Vrms (In Progress)		
	PFMF		EN61000-4-8 30A/m (In Progress)		
	Dips		EN61000-4-11 30% 10ms (In Progress)		
	Interruption		EN61000-4-11 >95% 5000ms (In Progress)		

NOTE

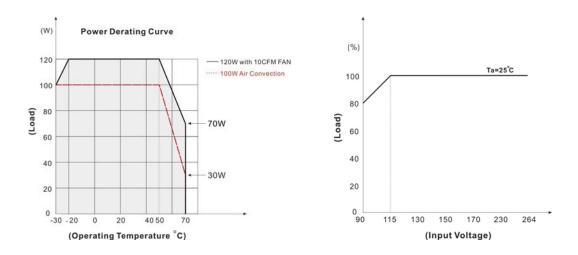
1. Ripple & Noise are measured at 20MHz of bandwidth with 0.1uF & 47uF parallel capacitor.

- 2. Hold-up Time measured at 90% Vout.
- 3. Please check the derating curve for more details.
- 4. Strongly recommend to conduct this test with AC Voltage. If customer wishes to test with DC Voltage, please disconnect all Y-Capacitors within Arch power supply.
- 5. Please secure the power supply unit to your metal case by using the four screw holes in the corners for either Class I or Class II equipment

6. This product is not designed for use in critical life support systems, equipment used in hazardous environment, nuclear control systems or other such applications which necessitate specific safety and regulatory standards other the ones listed in this datasheet.

DERATING

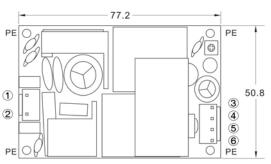
If the input voltage is below 99VAC, we can only use it under the environment of higher that -10 celsius degree





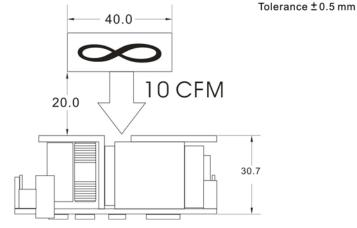
MQF1200 SERIES

MECHANICAL DIMENSION (Top View)

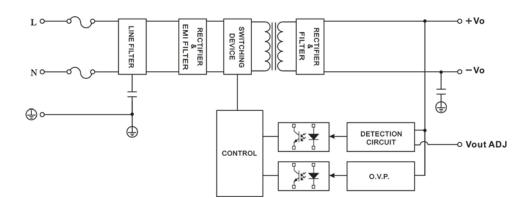




PIN#	Single
1	AC IN (N)
2	AC IN (L)
3~4	+DC OUT
5~6	-DC OUT



BLOCK DIAGRAM



120 Watts